
Fiber Cement Ventilated Rainscreen System

One Layer Aluminum Attachment System with Rivets

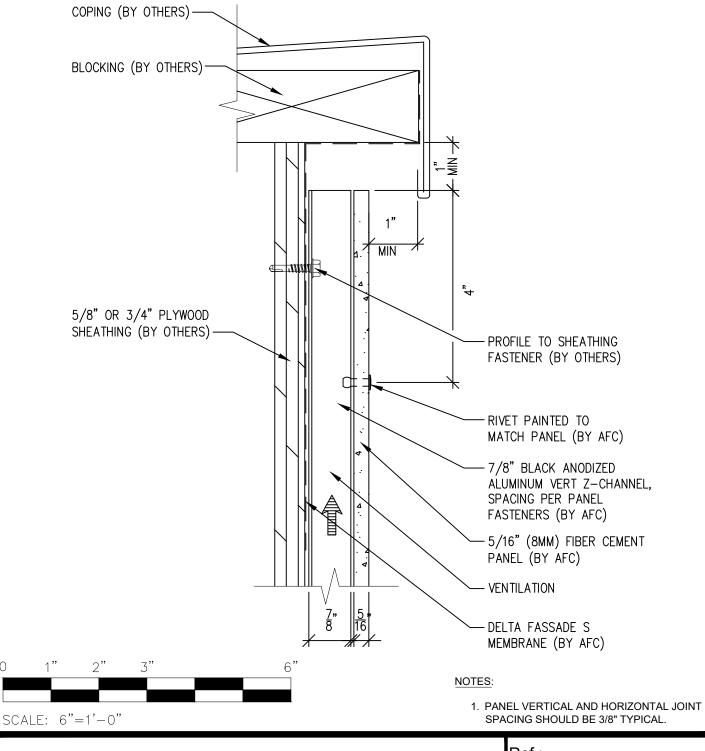






Typical Details

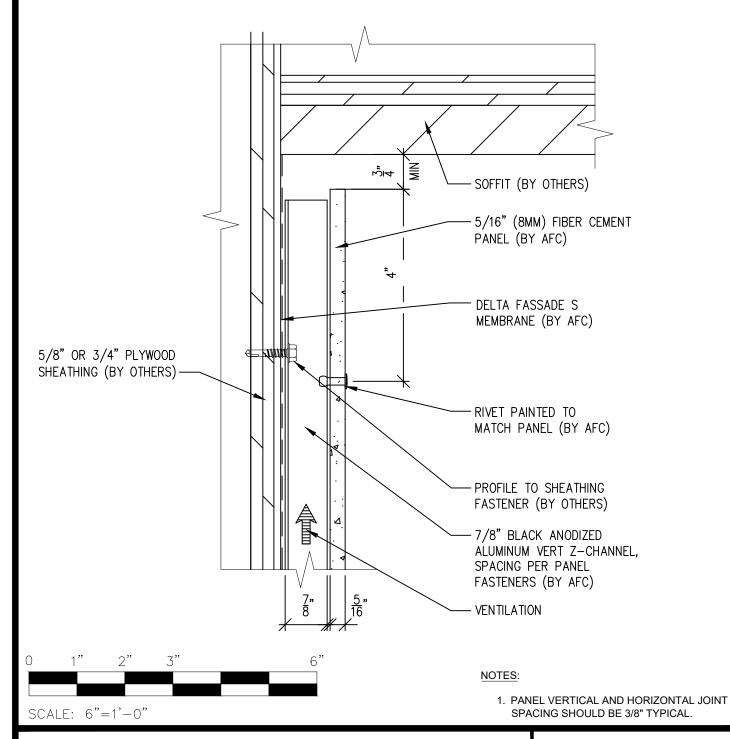
- Page 3: Top Panel @ Coping
- Page 4: Top Panel @ Soffit
- Page 5: Top of Panel @ F.C.P Soffit
- Page 6: Horizontal Joint @ Continuous Substrate
- Page 7: Horizontal Joint @ Break In Substrate
- Page 8: Not Permitted @ Break in Substrate
- Page 9: Bottom of Panel @ Wall Base
- Page 10: Bottom of Panel @ Open Termination
- Page 11: Bottom of Panel @ Low Roof Flashing
- Page 12: Bottom of Panel @ Soffit
- Page 13: Bottom of Panel @ Soffit (Alternate)
- Page 14: Bottom of Panel @ F.C.P Soffit
- Page 15: Bottom of Panel @ F.C.P Soffit (Alternate)
- Page 16: Soffit Termination @ Adjacent Material
- Page 17: Bottom of Panel @ Window Head
- Page 18: Bottom of Panel @ Window Head (Alternate)
- Page 19: Top of Panel @ Window Sill
- Page 20: Panel Edge @ Window Jamb
- Page 21: Panel Edge @ Window Jamb (Alternate)
- Page 22: Vertical Panel Joint Option 1
- Page 23: Vertical Panel Joint Option 2
- Page 24: Panel Edge @ Butt Joint
- Page 25: Panels @ Outside Corner
- Page 26: Panels @ Inside Corner
- Page 27: Typical Fastener Layout





(303) 972-5107 6901 S Pierce St #180 Littleton, CO 80128 www.americanfibercement.com Ref.:

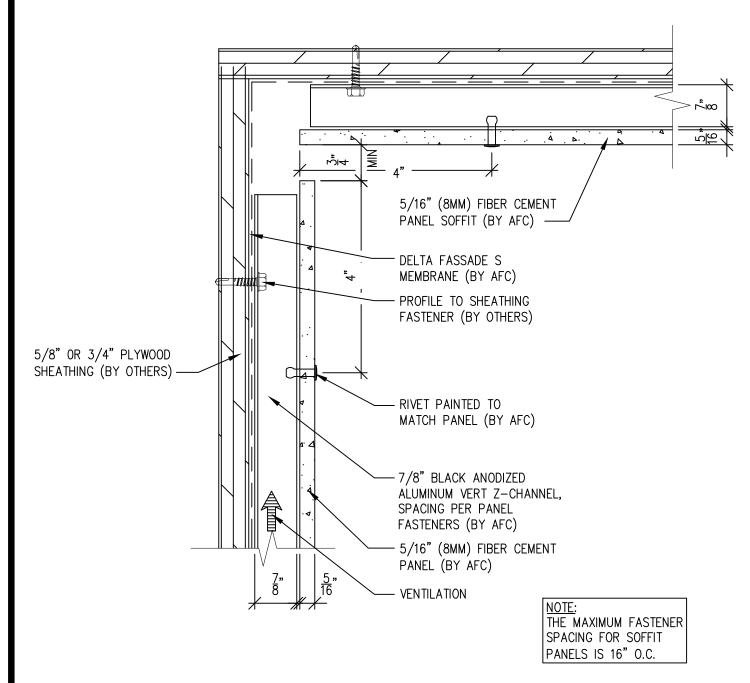
Top of Panel @ Coping





(303) 972-5107 6901 S Pierce St #180 Littleton, CO 80128 www.americanfibercement.com Ref.:

Bottom of Panel @ F.C.P.Soffit (Alternate)





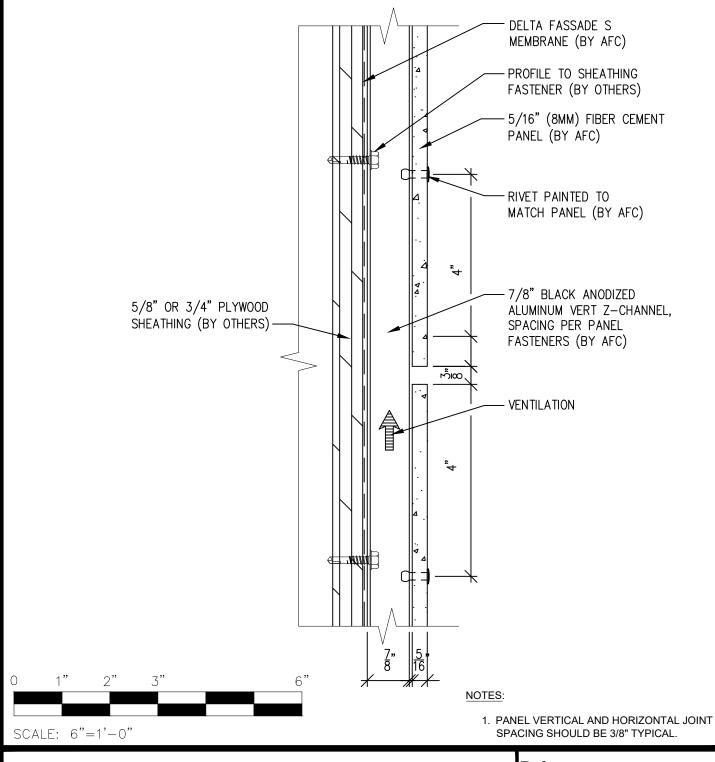
NOTES:

1. PANEL VERTICAL AND HORIZONTAL JOINT SPACING SHOULD BE 3/8" TYPICAL.



(303) 972-5107 6901 S Pierce St #180 Littleton, CO 80128 www.americanfibercement.com Ref.:

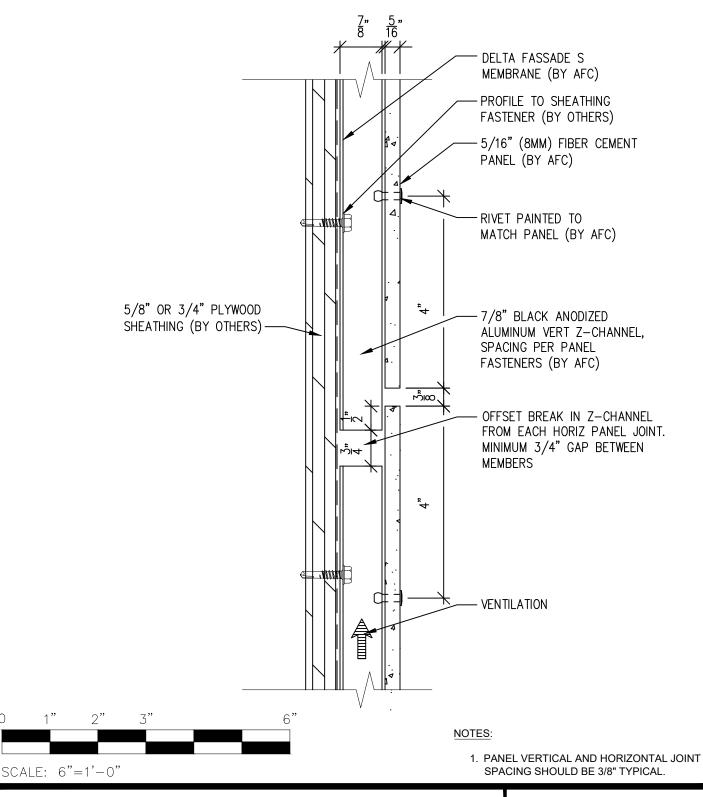
Top of Panel @ F.C.P.Soffit





(303) 972-5107 6901 S Pierce St #180 Littleton, CO 80128 www.americanfibercement.com Ref.:

Horizontal Joint @ Continuous Substrate





(303) 972-5107 6901 S Pierce St #180 Littleton, CO 80128 www.americanfibercement.com Ref.:

Horizontal Joint @ Break in Substrate

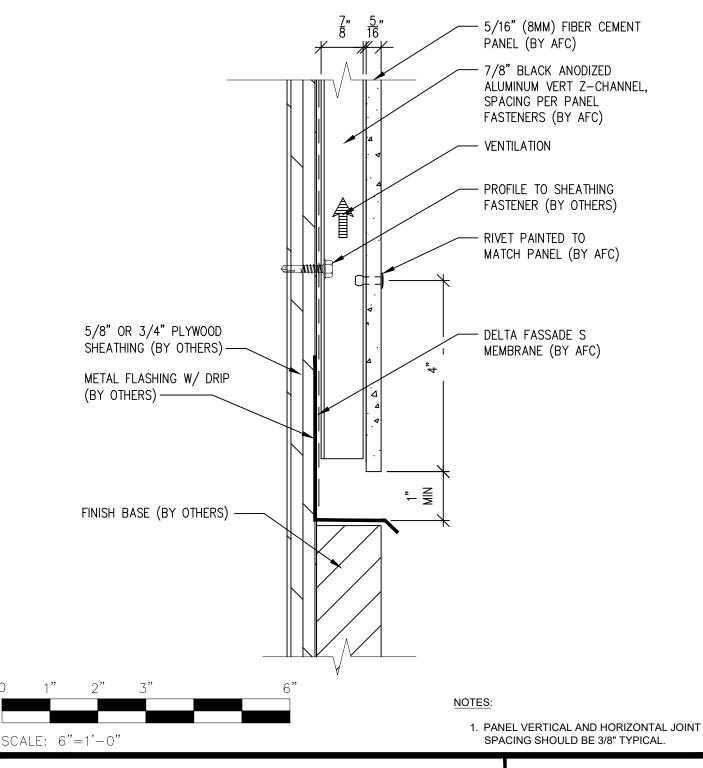
One-Layer Aluminum Attachment System NOTES: 1. PANEL VERTICAL AND HORIZONTAL JOINT SCALE: 6"=1'-0" SPACING SHOULD BE 3/8" TYPICAL.



(303) 972-5107 6901 S Pierce St #180 Littleton, CO 80128 www.americanfibercement.com

Ref.:

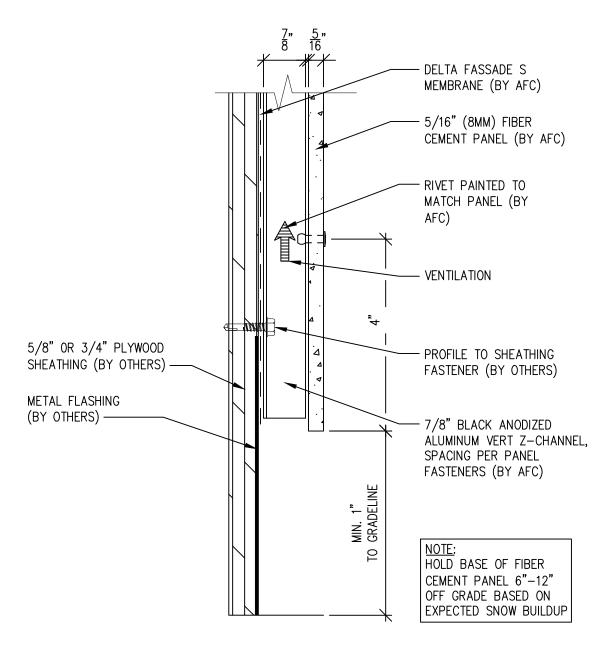
Not Permitted @ Break in Substrate

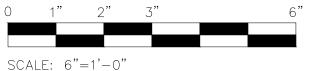




(303) 972-5107 6901 S Pierce St #180 Littleton, CO 80128 www.americanfibercement.com Ref.:

Bottom of Panel @ Wall Base





NOTES:

1. PANEL VERTICAL AND HORIZONTAL JOINT SPACING SHOULD BE 3/8" TYPICAL.

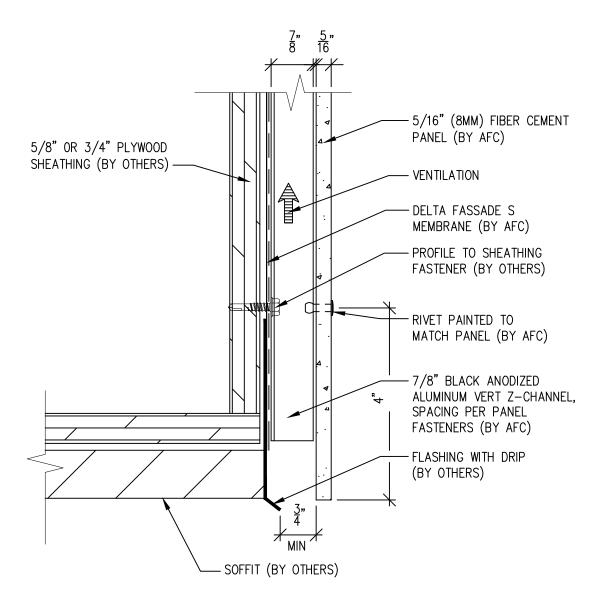


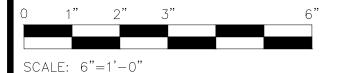
(303) 972-5107 6901 S Pierce St #180 Littleton, CO 80128 www.americanfibercement.com Ref.:

Bottom of Panel @ Open Termination

One-Layer Aluminum Attachment System 5/16" (8MM) FIBER CEMENT PANEL (BY AFC) PROFILE TO SHEATHING FASTENER (BY OTHERS) RIVET PAINTED TO MATCH PANEL (BY AFC) DELTA FASSADE S MEMBRANE (BY AFC) **VENTILATION** 7/8" BLACK ANODIZED ALUMINUM VERT Z-CHANNEL, SPACING PER PANEL FASTENERS (BY AFC) چ. 4 5/8" OR 3/4" PLYWOOD SHEATHING (BY OTHERS) METAL FLASHING WITH TERMINATION BAR DRIP (BY OTHERS) (BY OTHERS) -**FLASHING** (BY OTHERS) ROOFING MEMBRANE (BY OTHERS) NOTES: 1. PANEL VERTICAL AND HORIZONTAL JOINT SCALE: 6"=1'-0"SPACING SHOULD BE 3/8" TYPICAL. Ref.: (303) 972-5107 Bottom of Panel @ 6901 S Pierce St #180 Low Roof Flashing Littleton, CO 80128

www.americanfibercement.com





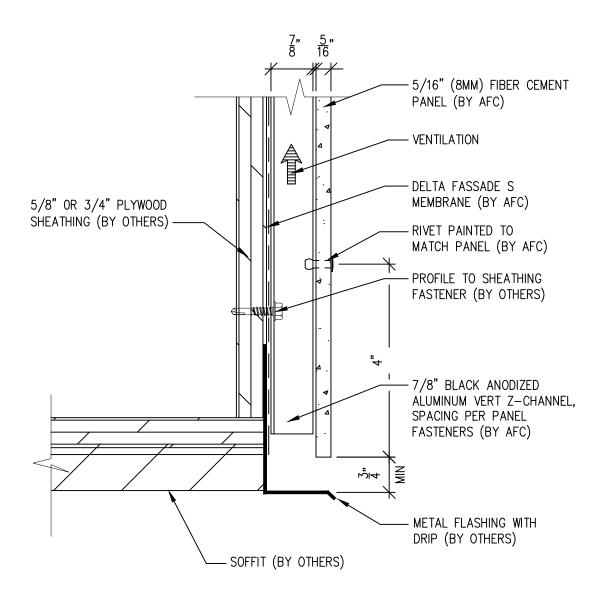
NOTES:

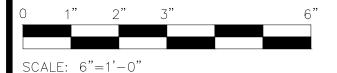
1. PANEL VERTICAL AND HORIZONTAL JOINT SPACING SHOULD BE 3/8" TYPICAL.



(303) 972-5107 6901 S Pierce St #180 Littleton, CO 80128 www.americanfibercement.com Ref.:

Bottom of Panel @ Soffit





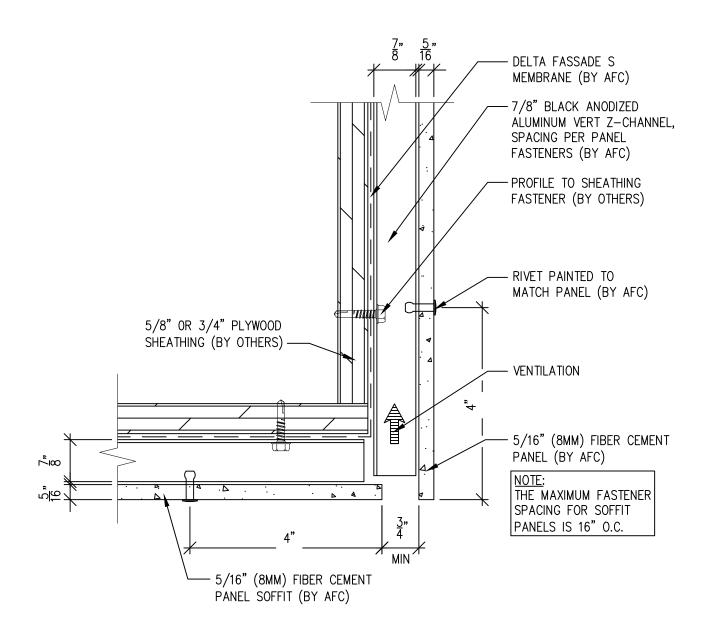
NOTES:

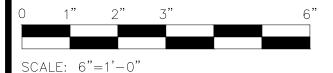
1. PANEL VERTICAL AND HORIZONTAL JOINT SPACING SHOULD BE 3/8" TYPICAL.



(303) 972-5107 6901 S Pierce St #180 Littleton, CO 80128 www.americanfibercement.com Ref.:

Bottom of Panel @ Soffit (Alternate)





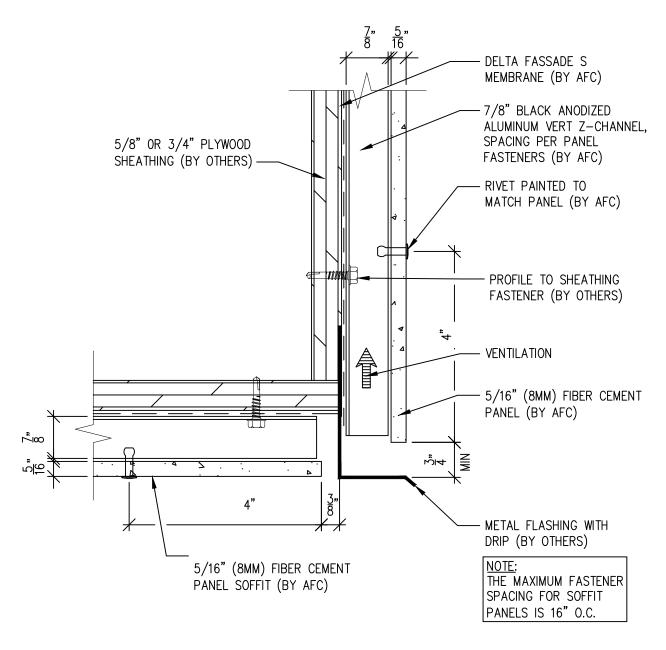
NOTES:

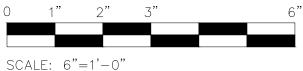
1. PANEL VERTICAL AND HORIZONTAL JOINT SPACING SHOULD BE 3/8" TYPICAL.



(303) 972-5107 6901 S Pierce St #180 Littleton, CO 80128 www.americanfibercement.com Ref.:

Bottom of Panel @ F.C.P. Soffit





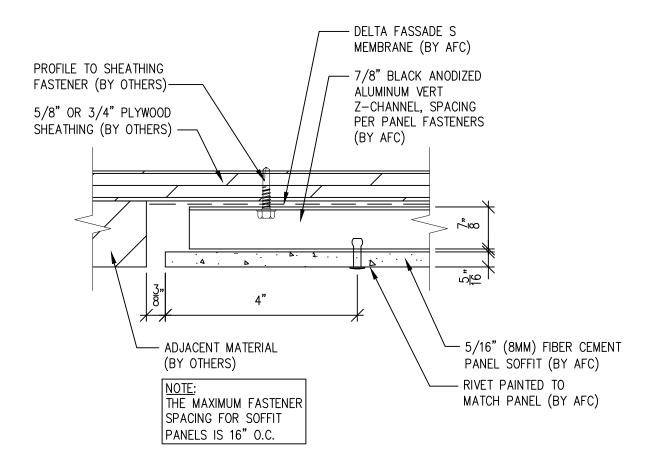
NOTES:

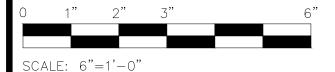
1. PANEL VERTICAL AND HORIZONTAL JOINT SPACING SHOULD BE 3/8" TYPICAL.



(303) 972-5107 6901 S Pierce St #180 Littleton, CO 80128 www.americanfibercement.com Ref.:

Bottom of Panel @ F.C.P.Soffit (Alternate)





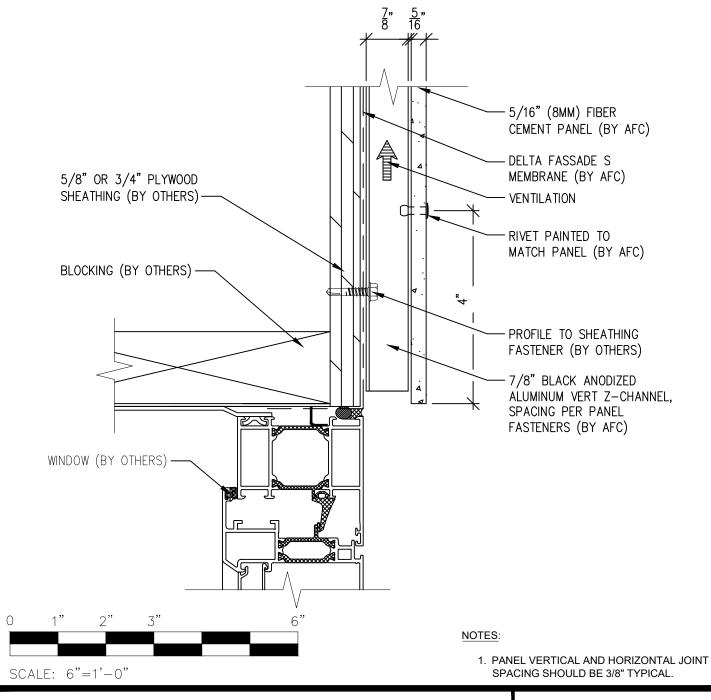
NOTES:

1. PANEL VERTICAL AND HORIZONTAL JOINT SPACING SHOULD BE 3/8" TYPICAL.



(303) 972-5107 6901 S Pierce St #180 Littleton, CO 80128 www.americanfibercement.com Ref.:

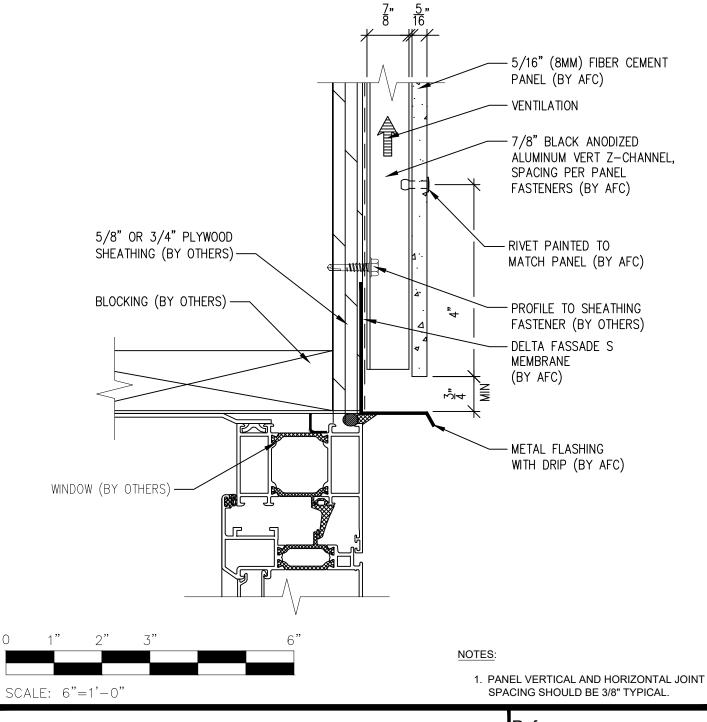
Soffit Termination @ Adjacent Material





(303) 972-5107 6901 S Pierce St #180 Littleton, CO 80128 www.americanfibercement.com Ref.:

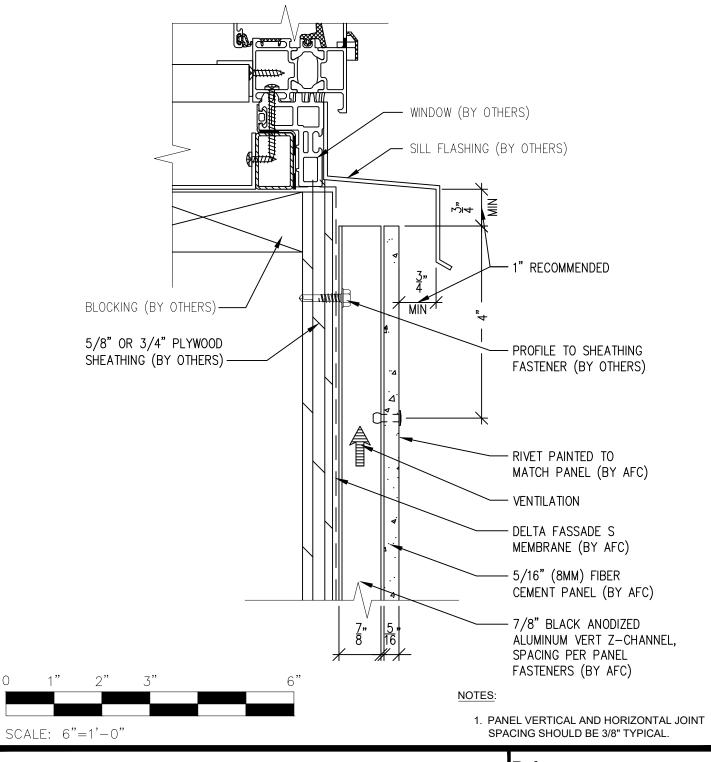
Bottom of Panel @ Window Head





(303) 972-5107 6901 S Pierce St #180 Littleton, CO 80128 www.americanfibercement.com Ref.:

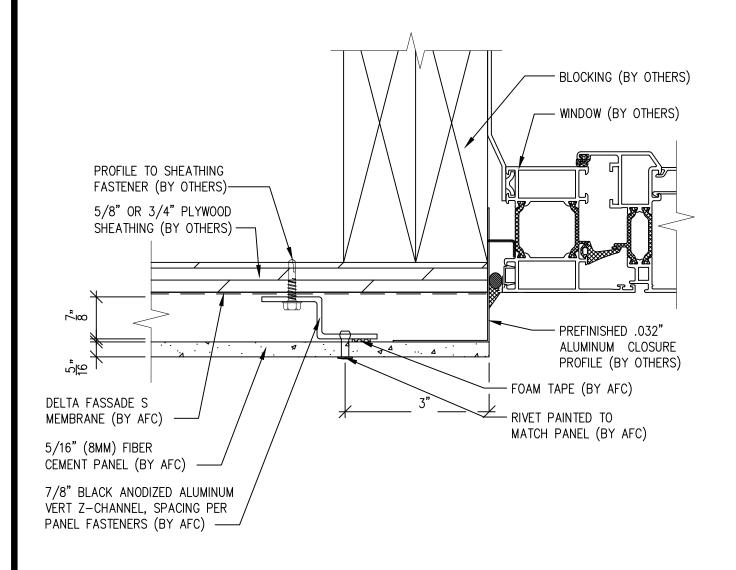
Bottom of Panel @ Window Head (Alternate)

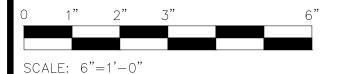




(303) 972-5107 6901 S Pierce St #180 Littleton, CO 80128 www.americanfibercement.com Ref.:

Top of Panel @ Window Sill





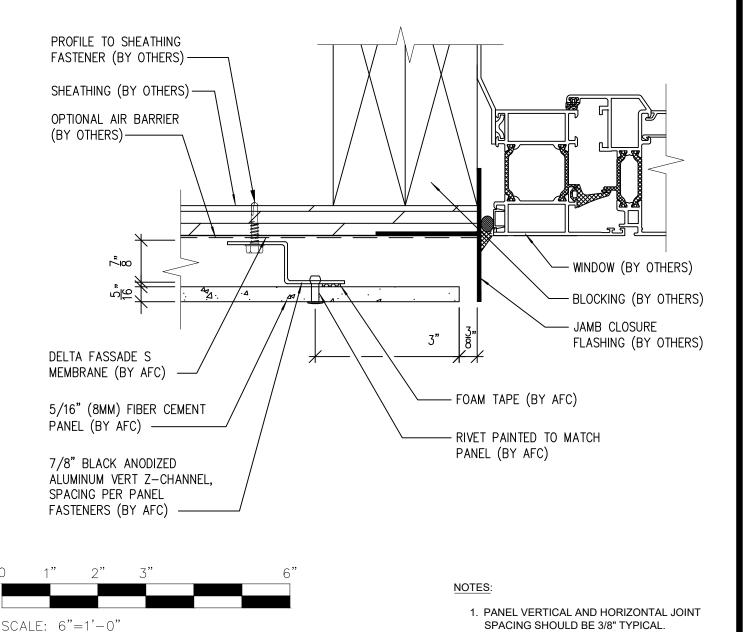
NOTES:

1. PANEL VERTICAL AND HORIZONTAL JOINT SPACING SHOULD BE 3/8" TYPICAL.



(303) 972-5107 6901 S Pierce St #180 Littleton, CO 80128 www.americanfibercement.com Ref.:

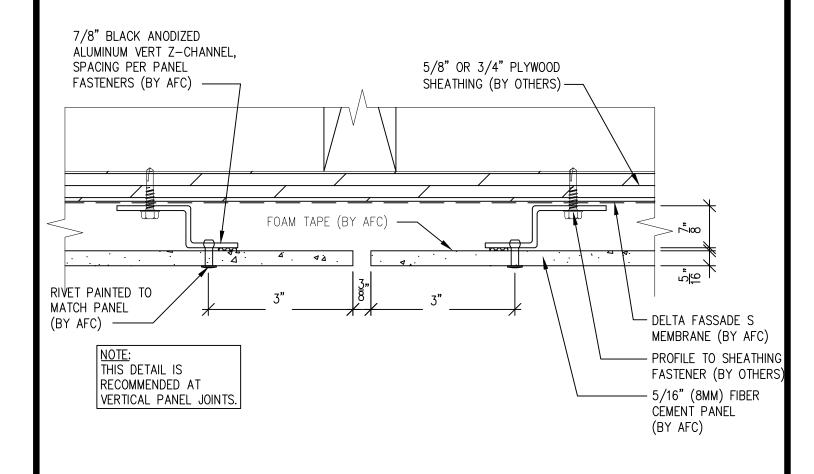
Panel Edge @ Window Jamb

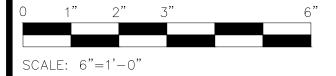




(303) 972-5107 6901 S Pierce St #180 Littleton, CO 80128 www.americanfibercement.com Ref.:

Panel Edge @
Window Jamb (Alternate)





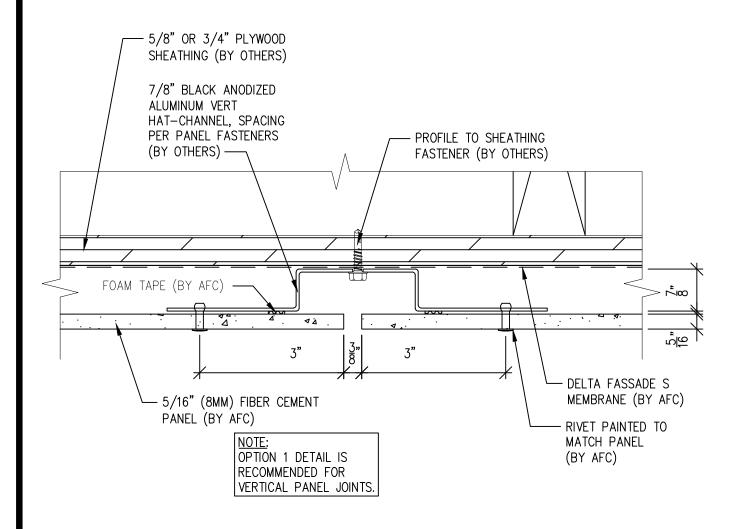
NOTES:

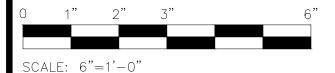
1. PANEL VERTICAL AND HORIZONTAL JOINT SPACING SHOULD BE 3/8" TYPICAL.



(303) 972-5107 6901 S Pierce St #180 Littleton, CO 80128 www.americanfibercement.com Ref.:

Vertical Panel Joint Option 1





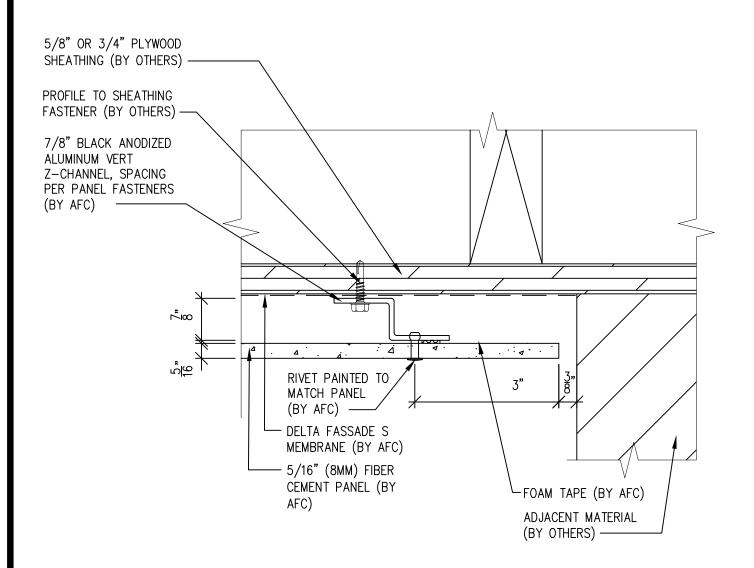
NOTES:

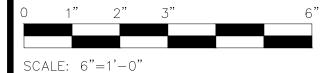
1. PANEL VERTICAL AND HORIZONTAL JOINT SPACING SHOULD BE 3/8" TYPICAL.



(303) 972-5107 6901 S Pierce St #180 Littleton, CO 80128 www.americanfibercement.com Ref.:

Vertical Panel Joint Option 2





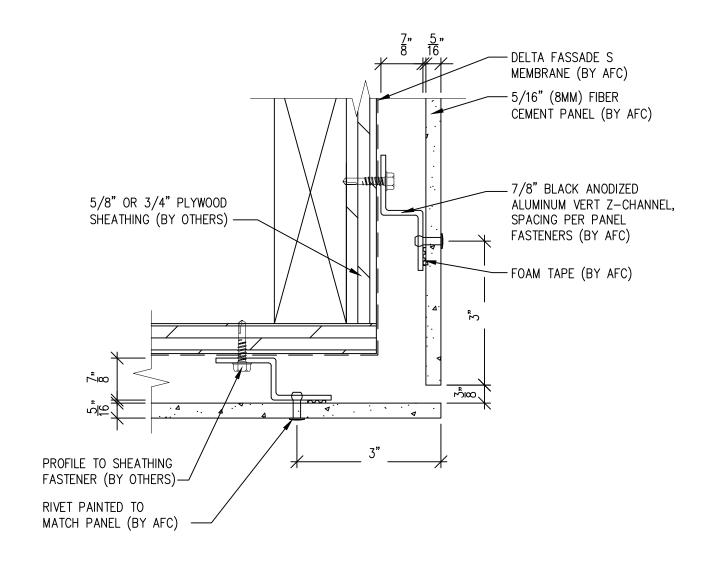
NOTES:

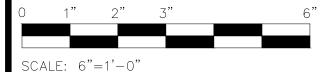
1. PANEL VERTICAL AND HORIZONTAL JOINT SPACING SHOULD BE 3/8" TYPICAL.



(303) 972-5107 6901 S Pierce St #180 Littleton, CO 80128 www.americanfibercement.com Ref.:

Panel Edge @ Butt Joint





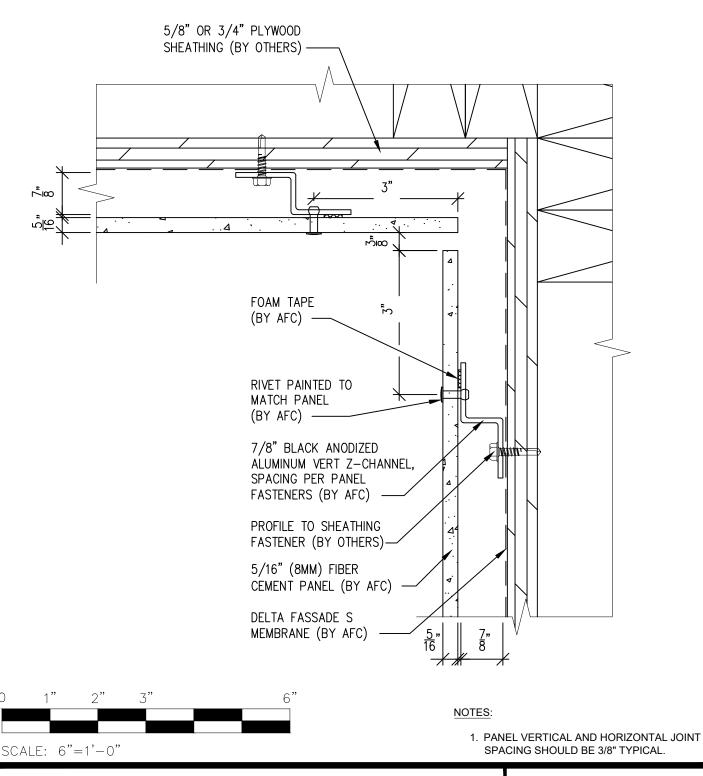
NOTES:

1. PANEL VERTICAL AND HORIZONTAL JOINT SPACING SHOULD BE 3/8" TYPICAL.



(303) 972-5107 6901 S Pierce St #180 Littleton, CO 80128 www.americanfibercement.com Ref.:

Panels @ Outside Corner

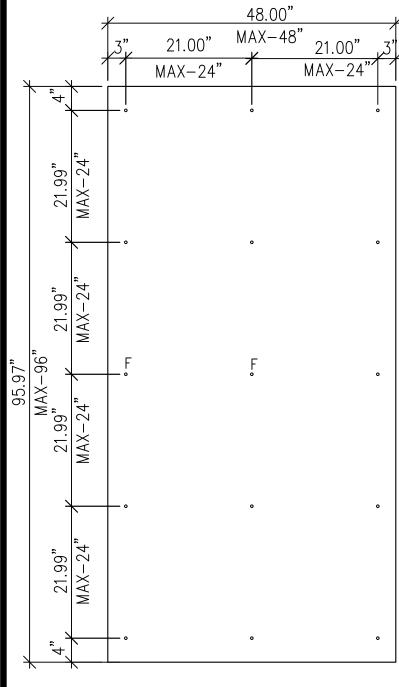


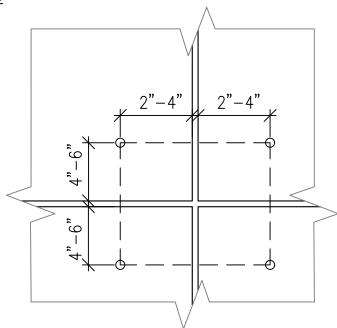


(303) 972-5107 6901 S Pierce St #180 Littleton, CO 80128 www.americanfibercement.com Ref.:

Panels @ Inside Corner

Typical Steel And Aluminum Attachment System

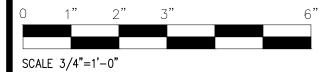




Typical Edge Fastners
Scale 3"=1'

DRILLING KEY

Metal (Steel and Aluminum) — Fixed Points 8.3 mm (Drill Bit Sourced from AFCC), Gliding Points 12mm (Drill Bit Sourced from AFCC)



NOTES:

1. PANEL VERTICAL AND HORIZONTAL JOINT SPACING SHOULD BE 3/8" TYPICAL.



(303) 972-5107 6901 S Pierce St #180 Littleton, CO 80128 www.americanfibercement.com ≺et.:

Typical Fastner layout